



• Ideal for European 868.35 MHz Transmitters

- Very Low Series Resistance
- Quartz Stability
- Complies with Directive 2002/95/EC (RoHS)
- Tape and Reel Standard per ANSI/EIA-481
- Moisture Sensitivity Level: 1
- AEC-Q200 Qualified

The RO3164D-2 is a true one-port, surface-acoustic-wave (SAW) resonator in a surface-mount ceramic case. It provides reliable, fundamental-mode, quartz frequency stabilization of fixed-frequency transmitters operating at 868.35 MHz. This SAW is designed specifically for remote-control and wireless security transmitters operating under ETSI-ETS 300 220 in Europe and under FTZ 17 TR 2100 in Germany.

Absolute Maximum Ratings

Rating	Value	Units
Input Power Level	0	dBm
DC Voltage	12	VDC
Storage Temperature	-40 to +85	°C
Soldering Temperature (10 seconds / 5 cycles max.)	260	°C

RO3164D-2

868.35 MHz SAW Resonator



Electrical Characteristics

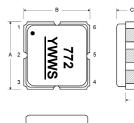
Characteristic		Sym	Notes	Minimum	Typical	Maximum	Units
Frequency (+25 °C) Nominal Frequency				868.250		868.450	
		f _C					MHz
Tolerance from 868.35 MHz						±100	
		Δf_{C}					kHz
Insertion Loss		IL			1.3	2.0	dB
Quality Factor	Unloaded Q	QU			7100		
	50 Ω Loaded Q	QL			970		
Temperature Stability	Turnover Temperature	Т _О		10	25	40	°C
	Turnover Frequency	f _O			f _C		kHz
	Frequency Temperature Coefficient	FTC			0.032		ppm/°C ²
Frequency Aging	Absolute Value during the First Year	fA			<±10		ppm/yr
DC Insulation Resistance between Any Two Terminals				1.0			MΩ
RF Equivalent RLC Model	Motional Resistance	R _M			15.8		Ω
	Motional Inductance	LM			20.5		μH
	Motional Capacitance	С _М			1.6		fF
	Shunt Static Capacitance	CO			1.7		pF
Test Fixture Shunt Inductance		L _{TEST}			19.4		nH
Lid Symbolization (Y = Year, WW = Week, S = Shift)					772, <u>YWWS</u>		
Standard Reel Quantity	Reel Size 7 Inch	500 Pieces / Reel					
			3000 P	ieces / Reel			

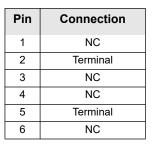
CAUTION: Electrostatic Sensitive Device. Observe precautions for handling.

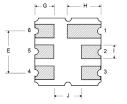
- 1. The design, manufacturing process, and specifications of this device are subject to change.
- 2. US or International patents may apply.
- 3. RoHS compliant from the first date of manufacture.

Electrical Connections

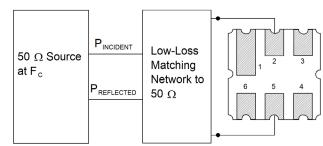
The SAW resonator is bidirectional and may be installed with either orientation. The two terminals are interchangeable and unnumbered. The callout NC indicates no internal connection. The NC pads assist with mechanical positioning and stability. External grounding of the NC pads is recommended to help reduce parasitic capacitance in the circuit.



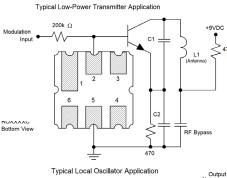


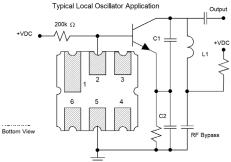


Power Test



Typical Application Circuits





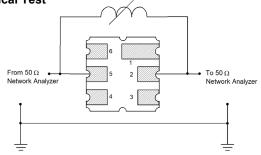
Case Dimensions

Dimension	mm			Inches			
	Min	Nom	Max	Min	Nom	Мах	
Α	3.60	3.80	4.0	0.14	0.15	0.16	
В	3.60	3.80	4.0	0.14	0.15	0.16	
C	1.00	1.20	1.40	0.04	0.05	0.055	
D	0.95	1.10	1.25	0.033	0.043	0.05	
E	2.39	2.54	2.69	0.090	0.10	0.110	
G	0.90	1.0	1.10	0.035	0.04	0.043	
н	1.90	2.0	2.10	0.75	0.08	0.83	
I	0.50	0.6	0.70	0.020	0.024	0.028	
J	1.70	1.8	1.90	0.067	0.07	0.075	

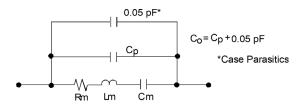
Typical Test Circuit

The test circuit inductor, L_{TEST} , is tuned to resonate with the static capacitance, C_{O} , at F_{C} .

Electrical Test

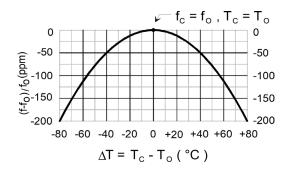


Equivalent LC Model



Temperature Characteristics

The curve shown on the right accounts for resonator contribution only and does not include LC component temperature contributions.



Recommended Reflow Profile

- 1. Preheating shall be fixed at 150~180°C for 60~90 seconds.
- 2. Ascending time to preheating temperature 150°C shall be 30 seconds min.
- 3. Heating shall be fixed at 220°C for 50~80 seconds and at 260°C +0/-5°C peak (10 seconds).
- 4. Time: 5 times maximum.

