



#### • Ideal Front-End Filter for European Wireless Receivers

- Low-Loss, Coupled-Resonator Quartz Design
- Simple External Impedance Matching
- Complies with Directive 2002/95/EC (RoHS)
- Tape and Reel Standard per ANSI/EIA-481
- Moisture Sensitivity Level: 1
- AEC-Q200 Qualified

The RF1411D is a low-loss, compact, and economical surface-acoustic-wave (SAW) filter designed to provide front-end selectivity in 869.2625 MHz receivers. Receiver designs using this filter include superhet IF, direct conversion and superregen. Typical applications of these receivers are wireless remote-control and security devices operating in Europe under ETSI I-ETS 300 220, in Germany under FTZ 17 TR 2100, in the United Kingdom under DTI MPT 1340 (for automotive only), in France under PTT Specifications ST/PAA/TPA/AGH/ 1542, and in Scandinavia.

SAW Filter

**RF1411D** 

869.2625 MHz

This coupled-resonator filter (CRF) uses selective null placement to provide suppression, typically greater than 40 dB, of the LO and image spurious responses of superhet receivers with 10.7 MHz IF. RFMi's advanced SAW design and fabrication technology is utilized to achieve high performance and very low loss with simple external impedance matching (not included).

Characteristic		Sym	Notes	Minimum	Typical	Maximum	Units
Center Frequency @ 25°C		f <sub>C</sub>			869.2625		MHz
I.L.					3.3	4.5	dB
PassBand (relative to IL <sub>min</sub> )	868.9125 -869.6125				0.4	1.0	dB
Pass Bandwidth (relative to IL <sub>min</sub> )		BW3			1250		kHz
Rejection (relative to IL <sub>min</sub> )	10-700 MHz			50	55		
	700-842 MHz			35	40		
	842-864 MHz			25	28		
	864-866 MHz			15	24		dB
	872-879 MHz			8	13		
	879-909 MHz			15	20		
	909-1000 MHz			40	45		
Temperature Coeff					0.032		ppm/ °C <sup>2</sup>
Operating Temperature Range				-45		+85	°C
Impedance @ fc	Input Z <sub>IN</sub> = R <sub>IN</sub> II C <sub>IN</sub>	Z <sub>IN</sub>			117Ω    3.7pf	1	
	Output Z <sub>OUT</sub> = R <sub>OUT</sub> II C <sub>OUT</sub>	Z <sub>OUT</sub>			117Ω    3.7pf		
Lid Symbolization (in addition to Lot and/or Date Codes)		512 , <u>YWWS</u>					
Standard Reel Quantity	7 Inch Reel			5	500 Pieces/Ree	el	
	13 Inch Reel			3	000 Pieces/Re	el	

CAUTION: Electrostatic Sensitive Device. Observe precautions for handling.

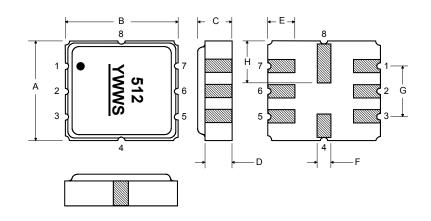
- 1. The design, manufacturing process, and specifications of this device are subject to change.
- 2. US or International patents may apply.
- 3. RoHS compliant from the first date of manufacture.

# www.rfmi.co

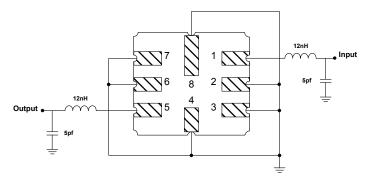
Rating		Value	Units
Input Power Level		+10	dBm
DC Voltage		12	VDC
Storage Temperature		-45 to +85	°C
Soldering Temperature	(10 seconds / 5 cycles max.)	260	°C

### **Electrical Connections**

Pin	Connection			
1	Input			
2	Input Ground			
3	Ground			
4	Case Ground			
5	Output			
6	Output Ground			
7	Ground			
8	Case Ground			

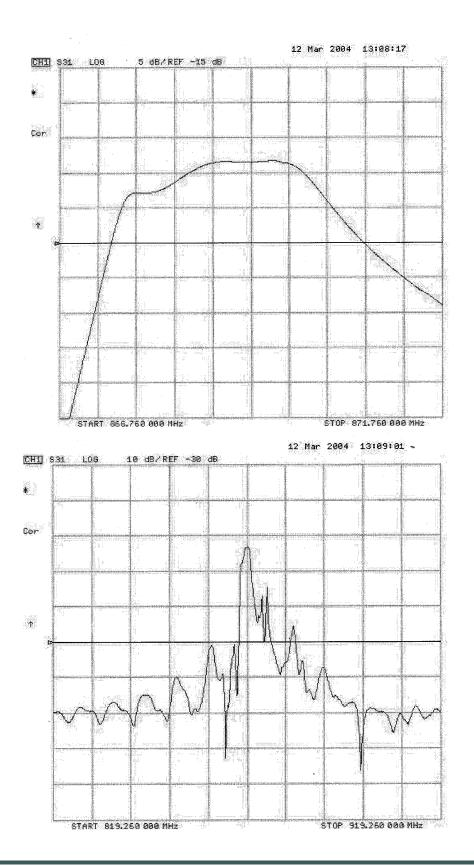


## Matching Circuit to $50\Omega$



### Case Dimensions

Dimension	mm			Inches			
	Min	Nom	Max	Min	Nom	Max	
Α	3.6	3.8	4.0	0.14	0.15	0.16	
В	3.6	3.8	4.0	0.14	0.15	0.16	
С	1.00	1.20	1.40	0.04	0.05	0.055	
D	0.95	1.10	1.25	0.033	0.043	0.05	
E	0.90	1.0	1.10	0.035	0.04	0.043	
F	0.50	0.6	0.70	0.020	0.024	0.028	
G	2.39	2.54	2.69	0.090	0.100	0.110	
н	1.40	1.75	2.05	0.055	0.069	0.080	



# **Recommended Reflow Profile**

- 1. Preheating shall be fixed at 150~180°C for 60~90 seconds.
- 2. Ascending time to preheating temperature 150°C shall be 30 seconds min.
- 3. Heating shall be fixed at 220°C for 50~80 seconds and at 260°C +0/-5°C peak (10 seconds).
- 4. Time: 5 times maximum.

