



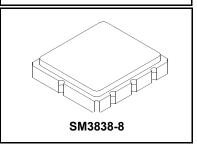
- · Ideal Front-End Filter for Domestic Wireless Receivers
- · Low-Loss, Coupled-Resonator Quartz Design
- · Simple External Impedance Matching
- Complies with Directive 2011/65/EU (RoHS)
- Tape & reel standard ANSI/EIA481
- Moisture Sensitivity Level: 1
- AEC-Q200 Qualified

The RF1211D is a low-loss, compact, and economical surface-acoustic-wave (SAW) filter designed to provide front-end selectivity in 315.0 MHz receivers. Receiver designs using this filter include superhet with 10.7 MHz or 500 kHz IF, direct conversion and superregen. Typical applications of these receivers are wireless remote-control and security devices (especially for automotive keyless entry) operating in the USA under FCC Part 15, in Canada under RSS-210, and in Italy

This coupled-resonator filter (CRF) uses selective null placement to provide suppression, typically greater than 40 dB, of the LO and image spurious responses of superhet receivers with 10.7 MHz IF. RFMi's advanced SAW design and fabrication technology is utilized to achieve high performance and very low loss with simple external impedance matching.

RF1211D

315.0 MHz SAW Filter



Electrical Characteristics

Characteristic		Sym	Notes	Minimu m	Typical	Maximu m	Units
Center Frequency at 25°C	Absolute Frequency	f _c		314.85	315.00	315.15	MHz
Insertion Loss		IL _{MIN}			1.6	2.5	dB
Passband Ripple (Relative to IL _{MIN}) Fc ±150kHz					0.7	1.2	dB
3 dB Bandwidth		BW ₃		500	600	800	kHz
Rejection Attenuation: (relative to ILmin) 10 - 295 MHz				44	49		
	295 - 305 MHz			40	45	1	
	305 - 310 MHz			31	36	1	
310 - 313 MHz 313 - 314 MHz 316.5 - 320 MHz 320 - 325 MHz				14	19	1	
				6	8	1	dB
				22	27	1	uБ
				15	18	1	
	325 - 335 MHz			33	38	1	
335 - 600 MHz				46	49	1	
	600 - 1000 MHz			75	80	1	
Temperature	Freq. Temp. Coefficient	FTC			0.032		ppm/°C ²
Frequency Aging	Absolute Value during the First Year	IfAI			≤10		ppm/yr
Impedance @ fc	Input Z _{IN} =R _{IN} IIC _{IN}	Z _{IN}			5.0Ω//2.2pf		
	Output Z_{OUT} = R_{OUT} IIC_{OUT}	Z _{OUT}			9.3Ω//1.7pf		
Lid Symbolization (Y=year WW=week S=shift)		476, <u>YWWS</u>					
Standard Reel Quantity Reel Size 7 Inch				500 Pieces/Reel			
	Reel Size 13 Inch				3000 Piec	es/Reel	

CAUTION: Electrostatic Sensitive Device. Observe precautions for handling. NOTES:

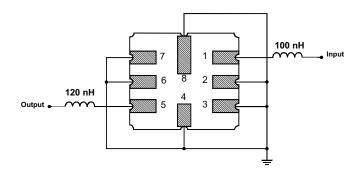
- 1. The design, manufacturing process, and specifications of this device are subject to change.
- 2. US or International patents may apply.
- 3. RoHS compliant from the first date of manufacture.

Rating		Value	Units
Input Power Level		10	dBm
DC Voltage		12	VDC
Storage Temperature		-40 to +125	°C
Operable Temperature Range		-40 to +125	°C
Soldering Temperature	(10 seconds / 5 cycles max.)	260	°C

Electrical Connections

Pin	Connection		
1	Input		
2	Input Ground		
3	Ground		
4	Case Ground		
5	Output		
6	Output Ground		
7	Ground		
8	Case Ground		

Matching Circuit to $\mbox{50}\Omega$



Case Dimensions

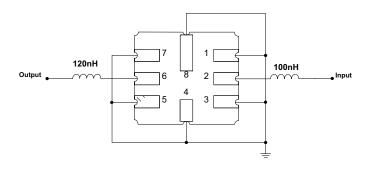
Dimension	mm			Inches			
	Min	Nom	Max	Min	Nom	Max	
Α	3.6	3.8	4.0	0.14	0.15	0.16	
В	3.6	3.8	4.0	0.14	0.15	0.16	
С	1.00	1.20	1.40	0.04	0.05	0.055	
D	0.95	1.10	1.25	0.037	0.043	0.05	
E	0.90	1.0	1.10	0.035	0.04	0.043	
F	0.50	0.6	0.70	0.020	0.024	0.028	
G	2.39	2.54	2.69	0.090	0.100	0.110	
Н	1.40	1.75	2.05	0.055	0.069	0.080	

Optional

Electrical Connections

Pin	Connection		
1	Input Ground		
2	Input		
3	Ground		
4	Case Ground		
5	Output Ground		
6	Output		
7	Ground		
8	Case Ground		

Matching Circuit to 50 $\!\Omega$



Recommended Reflow Profile

- 1. Preheating shall be fixed at 150~180° for 60~90 seconds.
- 2. Ascending time to preheating temperature 150° shall be 30 seconds min.
- 3. Heating shall be fixed at 220°C for 50~80 seconds and at 260°C peak (10 seconds.)
- 4. Time: 5 times maximum

