



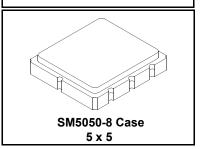
- · Front-End Filter for European Wireless Receivers
- · Low-Loss, Coupled-Resonator Quartz Design
- · Simple External Impedance Matching
- Complies with Directive 2002/95/EC (RoHS)
- Tape and Reel Standard per ANSI/EIA-481
- Moisture Sensitivity Level: 1
- AEC-Q200 Qualified

The RF1404C is a low-loss, compact, and economical surface-acoustic-wave (SAW) filter designed to provide front-end selectivity in 433.92 MHz receivers. Receiver designs using this filter include superhet with 10.7 MHz or 500 kHz IF, direct conversion and superregen. Typical applications of these receivers are wireless remote-control and security devices operating in Europe under ETSI I-ETS 300 220.

This coupled-resonator filter (CRF) uses selective null placement to provide suppression, typically greater than 40 dB, of the LO and image spurious responses of superhet receivers with 10.7 MHz IF. RFMi's advanced SAW design and fabrication technology is utilized to achieve high performance and very low loss with simple external impedance matching.

### **RF1404C**

## 433.92 MHz SAW Filter



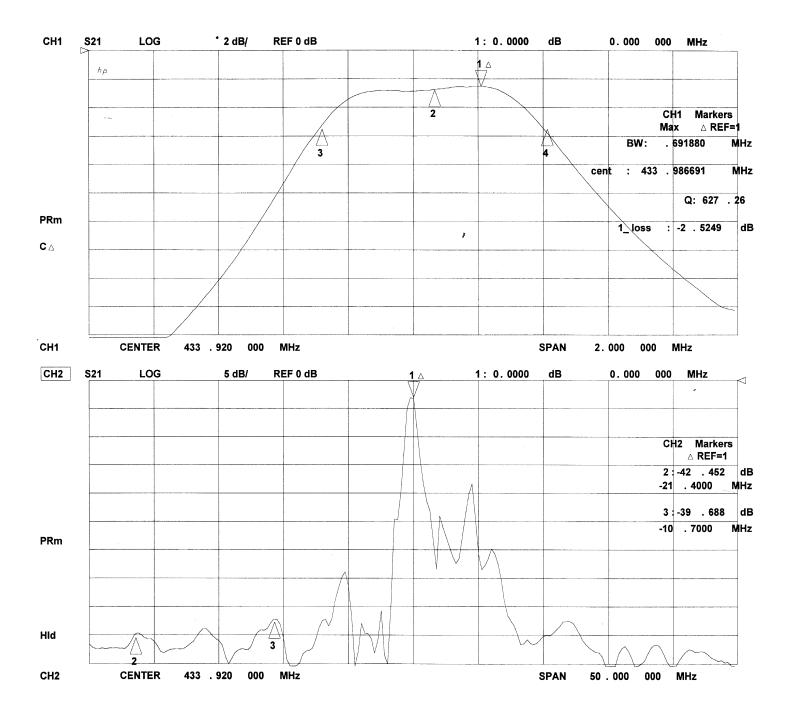
Characteristic			Notes	Minimum	Typical	Maximum	Units	
Center Frequency at 25 °C At	osolute Frequency	f <sub>C</sub>			433.920		MHz	
Minimum Insertion Loss, 433.800 - 434.120 MHz		IL <sub>min</sub>			2.4	4.0	dB	
Passband (relative to IL <sub>min</sub> ) 433.740 - 434.010 MHz						3.0	dB	
	433.680 - 434.160 MHz					6.0	ав	
Passband (relative to IL <sub>min</sub> )		BW <sub>3</sub>		650	700		kHz	
Attenuation: (relative to IL <sub>min</sub> ) 10 - 414 MHz				45	48			
	414 - 427.5 MHz			40	43			
427.5 - 432.92 MHz				15	19		dB	
	434.92 - 442 MHz			10	14		uБ	
	442 - 550 MHz			35	38			
	550 - 1000 MHz			45	50			
Impedance at $f_C$ : $Z_{IN} = R_{IN}    C_{IN}$				227Ω    3.3 pF				
Z <sub>OUT</sub> = R <sub>OUT</sub>    C <sub>OUT</sub>				227Ω    3.3 pF				
Turnover To					25		°C	
Frequency Aging Absolute Value During the First Year			≤10 ppm/yr Typical					
Lid Symbolization (in addition to Lot and/or Date Codes)		499, <u>YWWS</u>						
Standard Reel Quantity	Reel Size 7 Inch	500 Pieces/Reel						
	Reel Size 13 Inch	3000 Pieces/Reel						

# CAUTION: Electrostatic Sensitive Device. Observe precautions for handling. NOTES:

- 1. The design, manufacturing process, and specifications of this device are subject to change.
- 2. US or International patents may apply.
- 3. RoHS compliant from the first date of manufacture.

#### **Typical Filter Response**

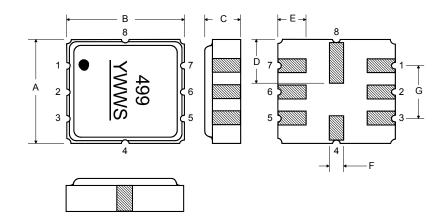
Typical filter responses are shown below. The actual response is dependent on external impedance matching and circuit layout.



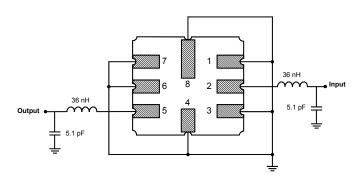
Rating	Value	Units
Input Power Level	10	dBm
DC Voltage	12	VDC
Storage Temperature	-40 to +120	°C
Operating Temperature	-40 to +105	°C
Soldering Temperature, 10 seconds/5 cycles maximum	260	°C

#### **Electrical Connections**

Pin	Connection		
1	Input Ground		
2	Input		
3	to be Grounded		
4	Case Ground		
5	Output		
6	Output Ground		
7	to be Grounded		
8	Case Ground		



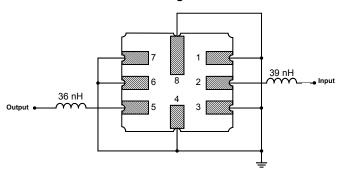
#### Matching Circuit to $50\Omega$



#### **Case Dimensions**

Dimension	mm			Inches			
	Min	Nom	Max	Min	Nom	Max	
Α	4.8	5.0	5.2	0.189	0.197	0.205	
В	4.8	5.0	5.2	0.189	0.197	0.205	
С			1.7			0.067	
D		2.08			0.082		
E		1.17			0.046		
F		0.64			0.025		
G	2.39	2.54	2.69	0.094	0.100	0.106	

#### Alternate Matching Circuit to 50 $\Omega$



#### **Recommended Reflow Profile**

- 1. Preheating shall be fixed at 150~180°C for 60~90 seconds.
- 2. Ascending time to preheating temperature 150°C shall be 30 seconds min.
- 3. Heating shall be fixed at 220°C for 50~80 seconds and at 260°C +0/-5°C peak (10 seconds).
- 4. Time: 5 times maximum.

