



- Ideal Front-End Filter for European Wireless Receivers
- Low-Loss, Coupled-Resonator Quartz Design
- Simple External Impedance Matching
- Complies with Directive 2002/95/EC (RoHS)
- Tape and Reel Standard per ANSI/EIA-481
- AEC-Q200 Qualified
- Moisture Sensitivity Level: 1

The RF3319D is a low-loss, compact, and economical surface-acoustic-wave (SAW) filter designed to provide front-end selectivity in 868.95 MHz receivers. Receiver designs using this filter include superhet with 10.7 MHz or 500 kHz IF, direct conversion and superregen. Typical applications of these receivers are wireless remote-control and security devices operating in Europe under ETSI I-ETS 300 220, in Germany under FTZ 17 TR 2100, in the United Kingdom under DTI MPT 1340 (for automotive only), in France under PTT Specifications ST/PAA/TPA/AGH/1542, and in Scandinavia.

This coupled-resonator filter (CRF) uses selective null placement to provide suppression, typically greater than 40 dB, of the LO and image spurious responses of superhet receivers with 10.7 MHz IF. RFMi's advanced SAW design and fabrication technology is utilized to achieve high performance and very low loss with simple external impedance matching (not included).

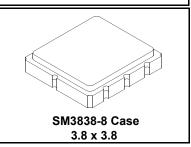
Characteristic		Sym	Notes	Minimum	Typical	Maximum	Units	
Center Frequency @ 25°C	Absolute Frequency	f _C			868.95		MHz	
Insertion Loss		IL			2.2	4.0	dB	
3 dB Bandwidth		BW ₃		500	650	900	kHz	
	10 - 700 MHz			50	55			
	700 - 830 MHz			40	45			
	830 - 850 MHz			35	40		dB	
Attenuation: (relative to ILmin)	850 - 865 MHz			20	24			
	871 - 878 MHz			21	30			
	878 - 883 MHz			15	20			
	883 - 900 MHz			28	35			
	900 - 1000 MHz			40	45			
Temperature Freq. Temp. Coefficient		FTC			0.032		ppm/ °C ²	
Frequency Aging	Absolute Value during the First Year	fA			<±10		ppm/yr	
Impadance @f	Input Z _{IN} = R _{IN} /C _{IN}	Z _{IN}		28.8 Ω // 1.93pF				
Impedance @ f _C	Output $Z_{OUT} = R_{OUT}/C_{OUT}$	Z _{OUT}		26.9 Ω // 2.2pF				
Lid Symbolization (in addition to Lot and/or Date Codes)		668, <u>YWWS</u>						
Standard Reel Quantity 7 Inch Reel				500 Pieces/Reel				
Standard Reel Quantity 13 Inch Reel					3000 Piece	es/Reel		



- 1. The design, manufacturing process, and specifications of this device are subject to change.
- 2. US or International patents may apply.
- 3. RoHS compliant from the first date of manufacture.

RF3319D

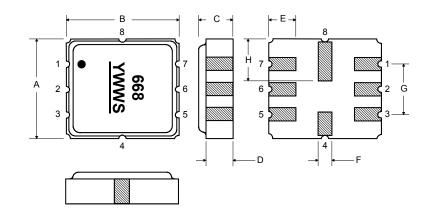
868.95 MHz SAW Filter



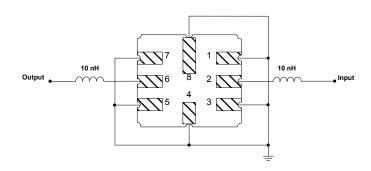
Rating		Value	Units
Input Power Level		10	dBm
DC Voltage		12	VDC
Storage Temperature		-40 to +125	°C
Operable Temperature Range		-40 to +125	°C
Soldering Temperature	(10 seconds / 5 cycles max.)	260	°C

Electrical Connections

Pin	Connection	
1	Input Ground	
2	Input	
3	N/C	
4	Case Ground	
5	Output Ground	
6	Output	
7	Case Ground	
8	Case Ground	



Matching Circuit to 50Ω



Case Dimensions

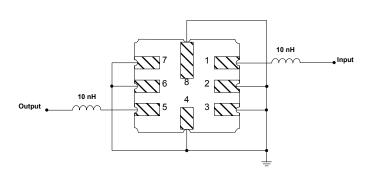
Dimension	mm			Inches			
	Min	Nom	Max	Min	Nom	Max	
Α	3.6	3.8	4.0	0.14	0.15	0.16	
В	3.6	3.8	4.0	0.14	0.15	0.16	
С	1.00	1.20	1.40	0.04	0.05	0.055	
D	0.95	1.10	1.25	0.033	0.043	0.05	
E	0.90	1.0	1.10	0.035	0.04	0.043	
F	0.50	0.6	0.70	0.020	0.024	0.028	
G	2.39	2.54	2.69	0.090	0.100	0.110	
н	1.40	1.75	2.05	0.055	0.069	0.080	

OPTIONAL

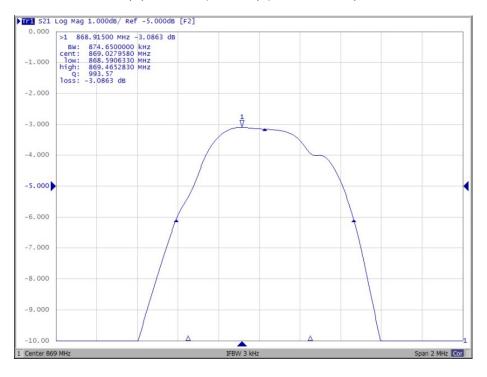
Electrical Connections

Pin	Connection		
1	Input		
2	Input Ground		
3	N/C		
4	Case Ground		
5	Output		
6	Output Ground		
7	Case Ground		
8	Case Ground		

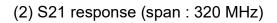
Matching Circuit to 50Ω

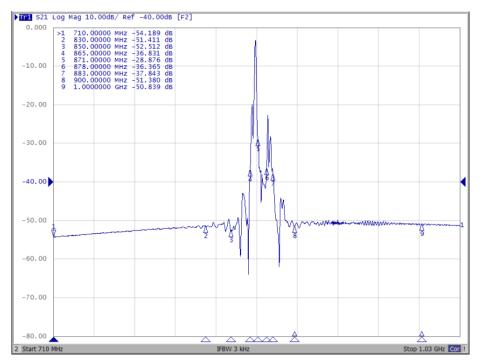


Transfer function :




(1) S21 response (span : 2 MHz)



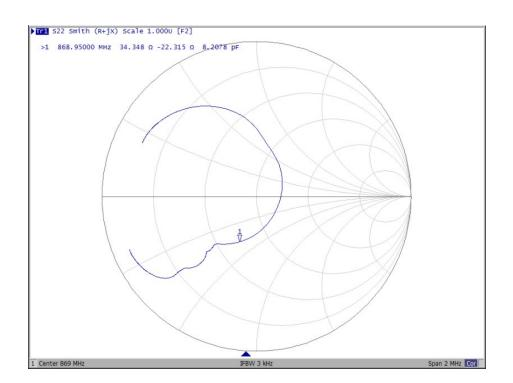


Reflection functions :



S11 Smith Chart





Recommended Reflow Profile

- 1. Preheating shall be fixed at 150~180°C for 60~90 seconds.
- 2. Ascending time to preheating temperature 150°C shall be 30 seconds min.
- 3. Heating shall be fixed at 220°C for 50~80 seconds and at 260°C +0/-5°C peak (10 seconds).
- 4. Time: 5 times maximum.

