



#### • Ideal Front-End Filter for European Wireless Receivers

- Low-Loss, Coupled-Resonator Quartz Design
- Simple External Impedance Matching
- Complies with Directive 2002/95/EC (RoHS)
- Tape and Reel Standard per ANSI/EIA-481
- Moisture Sensitivity Level: 1
- AEC-Q200 Qualified

The RF3336C is a low-loss, compact, and economical surface-acoustic-wave (SAW) filter designed to provide front-end selectivity in 868.35 MHz receivers. Receiver designs using this filter include superhet with 10.7 MHz or 500 kHz IF, direct conversion and superregen. Typical applications of these receivers are wireless remote-control and security devices operating in Europe under ETSI I-ETS 300 220, in Germany under FTZ 17 TR 2100, in the United Kingdom under DTI MPT 1340 (for automotive only), in France under PTT Specifications ST/PAA/TPA/AGH/1542, and in Scandinavia.

This coupled-resonator filter (CRF) uses selective null placement to provide suppression, typically greater than 30 dB, of the LO and image spurious responses of superhet receivers with 10.7 MHz IF. RFMi's advanced SAW design and fabrication technology is utilized to achieve high performance and very low loss with simple external impedance matching.

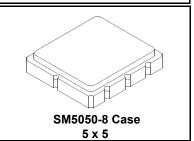
Characteristic		Sym	Notes	Minimum	Typical	Maximum	Units
Center Frequency @ 25°C	Absolute Frequency	f <sub>C</sub>			868.35		MHz
	Tolerance from 868.35 MHz	$\Delta f_{C}$				±125	kHz
Insertion Loss		IL			2.6	4.0	dB
3 dB Bandwidth		BW <sub>3</sub>		500	700	800	kHz
Rejection	at f <sub>c</sub> - 21.4 MHz (Image)			30	40		
	at f <sub>c</sub> - 10.7 MHz (LO)			15	30		dB
	Ultimate				80		
Temperature	Operating Case Temp.	Т <sub>С</sub>		-40		+85	°C
	Turnover Temperature	Т <sub>О</sub>		15	25	40	°C
	Turnover Frequency	f <sub>O</sub>			f <sub>c</sub>		MHz
	Freq. Temp. Coefficient	FTC			0.032		ppm/°C <sup>2</sup>
Frequency Aging	Absolute Value during the First Year	fA			<±10		ppm/yr
External Impedance	Input Series Inductance	L <sub>1</sub>			15		nH
	Input Shunt Capacitance	C1			1.0		pН
	Output Series Inductance	L <sub>2</sub>			10		nH
Standard Reel Quantity	Reel Size 7 inch	500 Pieces/Reel					
	Reel Size 13 inch	3000 Pieces/Reel					
Lid Symbolization (Y=year, WW=week, S=shift)		673/ <u>YWWS</u>					



- 1. The design, manufacturing process, and specifications of this device are subject to change.
- 2. US or International patents may apply.
- 3. RoHS compliant from the first date of manufacture.

RF3336C

# 868.35 MHz SAW Filter

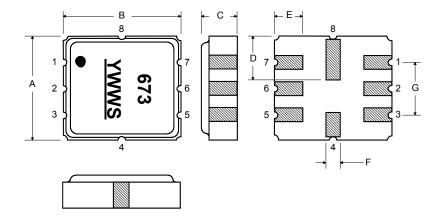


Rating		Value	Units
Input Power Level		10	dBm
DC Voltage		12	VDC
Storage Temperature		-40 to +85	C°
Soldering Temperature	(10 seconds / 5 cycles max.)	260	°C

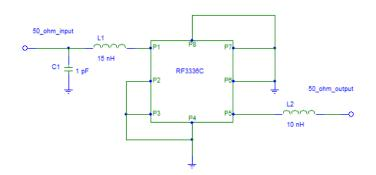
### **Electrical Connections**

Pin	Connection			
1	Input			
2	Ground			
3	Output Return			
4	Case Ground			
5	Output			
6	Ground			
7	Input Return			
8	Case Ground			

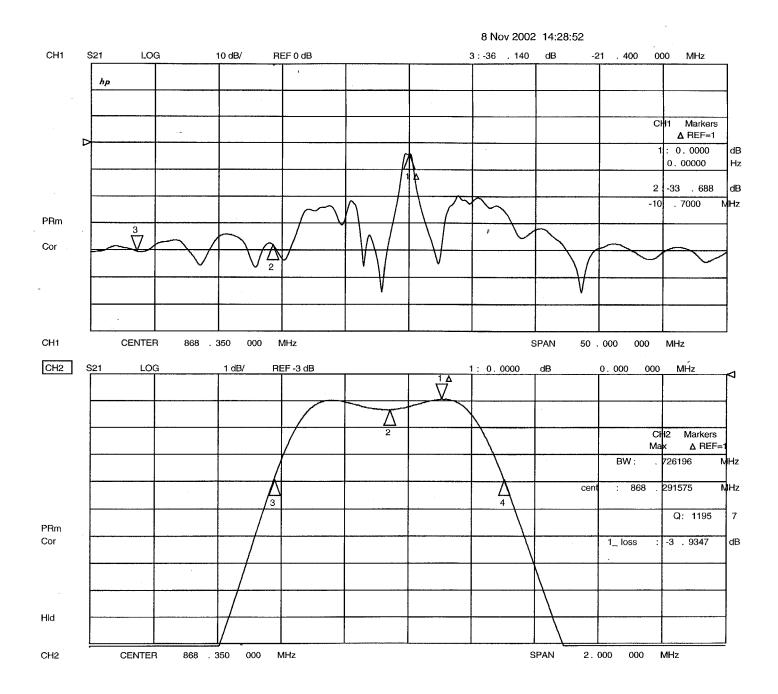
## Matching Circuit to 50 $\Omega$

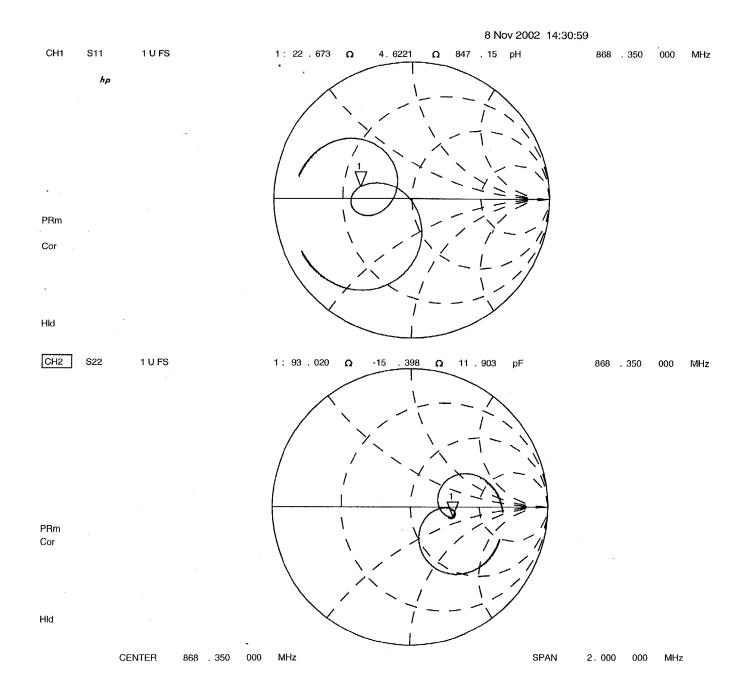


#### **Case Dimensions**



Dimension	mm			Inches			
	Min	Nom	Max	Min	Nom	Max	
Α	4.8	5.0	5.2	0.189	0.197	0.205	
В	4.8	5.0	5.2	0.189	0.197	0.205	
С			1.7			0.067	
D		2.08			0.082		
E		1.17			0.046		
F		0.64			0.025		
G	2.39	2.54	2.69	0.094	0.100	0.106	





## **Recommended Reflow Profile**

- 1. Preheating shall be fixed at 150~180°C for 60~90 seconds.
- 2. Ascending time to preheating temperature 150°C shall be 30 seconds min.
- 3. Heating shall be fixed at 220°C for 50~80 seconds and at 260°C +0/-5°C peak (10 seconds).
- 4. Time: 5 times maximum.

